
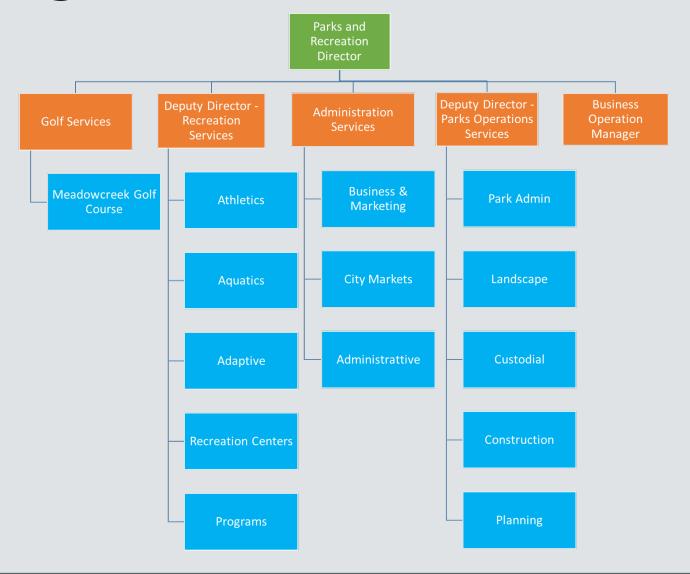
PARKS & RECREATION

Mission: To enhance the quality of life for all, through the stewardship of public land and parks, and to provide quality recreational experiences.

- 27 parks including Sugar Hollow, Ragged Mountain, and Heyward
- 45 playgrounds
- Parkland acres including Schools Over 4491 acres
- Over 6 miles of paved trails
- Over 30 miles of nature trails
- 4 swimming pools
- 4 recreation centers
- Skate park
- 18-hole golf course
- City Market
- Shared Maintenance with the County

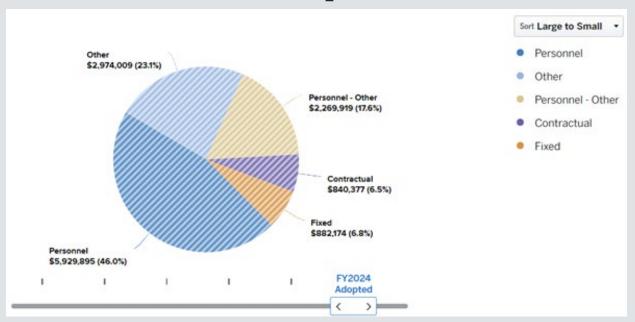


Organizational Chart





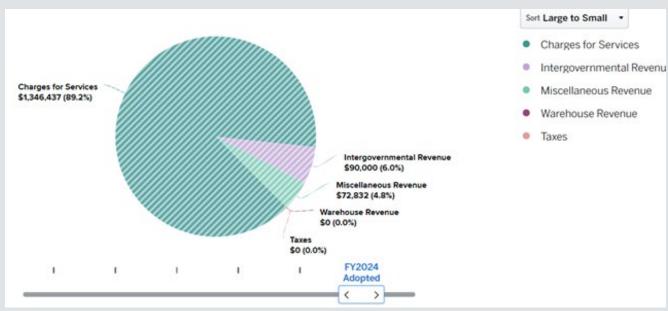
Department Expenses





Expand All	FY19 Actuals	FY2020 Actuals	FY2021 Actuals	FY2022 Actuals	FY2023 Adopted	FY2024 Adopted
▶ Personnel	\$ 5,086,939	\$5,255,181	\$4,890,555	\$ 4,938,112	\$ 5,650,159	\$ 5,929,895
▶ Other	2,471,374	2,066,111	1,936,698	2,728,987	2,625,202	2,974,009
▶ Personnel - Other	2,496,461	2,126,993	726,662	1,971,693	3,151,200	2,269,919
▶ Contractual	443,826	391,054	360,101	456,942	485,516	840,377
▶ Fixed	366,833	328,081	384,783	393,284	454,613	882,174
Total	\$ 10,865,432	\$ 10,167,420	\$8,298,798	\$ 10,489,018	\$ 12.366,689	\$ 12,896,374

Department Revenues





Expand All	FY19 Actuals	FY2020 Actuals	FY2021 Actuals	FY2022 Actuals	FY2023 Adopted	FY2024 Adopted
► Charges for Services	\$ 1,474,807	\$853,918	\$ 270,891	\$ 777,950	\$ 1,335,659	\$ 1,346,437
► Intergovernmental Revenue	96,786	82,267	86,500	64,802	72.240	90,000
► Miscellaneous Revenue	85,685	72,242	63,700	70,607	64,800	72,83
▶ Warehouse Revenue	11,412	16,799	13,208	2,530	0	(
► Taxes	0	4.172	0	0	0	(
Total	\$ 1,668,690	\$ 1,029,397	\$ 434,300	\$ 915.889	\$ 1,472,699	\$ 1,509,269

What's New:

Department Priorities

- Departmental Master Plan
- Re –Organizational Structure
- Re Branding the Department
- Outsourcing Golf Division
- Invasive Species Program
- Added 4 new Full Time Positions







Challenges

Service Levels

- Community Offering
- Standard of Care
- Realigning

Staffing Shortage

- Hiring rate
- Flexibility

Retention

- Staff Appreciation
- Moral
- Retention Program





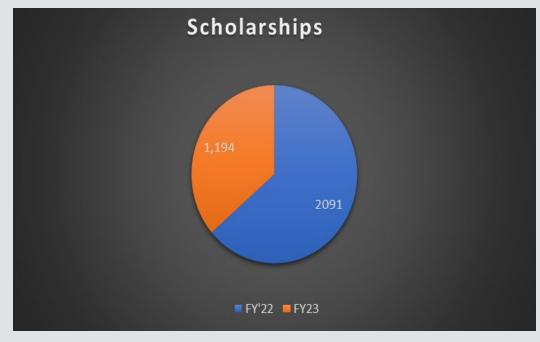




Program Levels





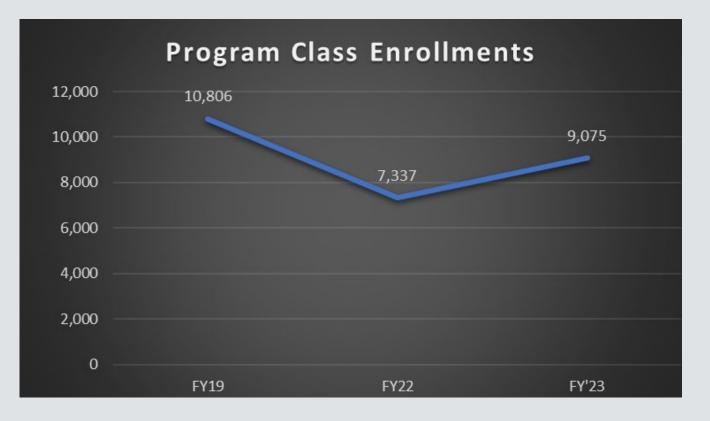


Program Levels



Recreational Programs

- Enrollments in programs are down 20% from FY19-FY23.
- By the end of FY24 the department anticipates a growth of 10% for recreational class enrollments.



Staffing Levels

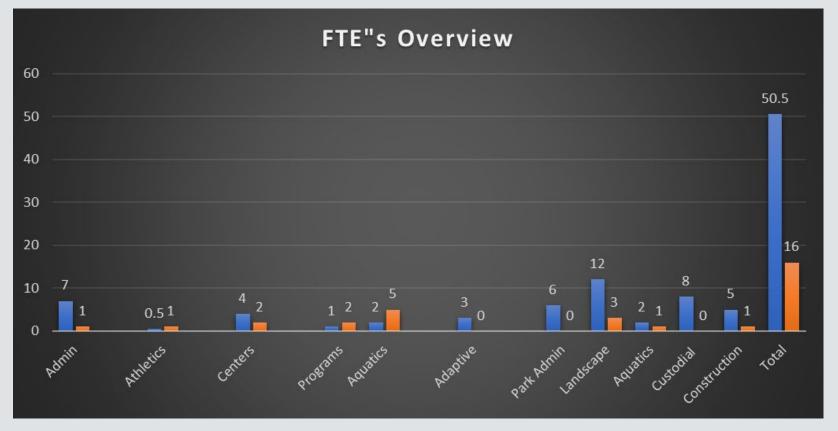


Department FTE's

50.5

Vacancies

16





QUESTIONS?